NELSON[™] HEAT TRACING SYSTEMS HC750 CONTACTOR

SPECIFICATION / APPLICATION INSTALLATION

DESCRIPTION



This contactor is used for switching loads in excess of thermostat contacts, ratings or switching multi loads with one thermostat in hazardous locations.

ENCLOSURE

Cast Aluminum

CLASSIFICATIONS

NEMA Type 4, 7, 9 IP66

ELECTRICAL DATA CSA, FM Rating

50 amp resistive @ 600VAC

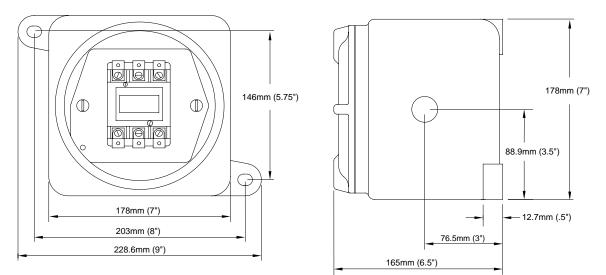
SWITCH TYPE

Triple Pole Single Throw

COIL VOLTAGE

Blank	=	120V
X208	=	208V
X240	=	240V
X277	=	277V
X480	=	480V

OUTLINE



Approvals:

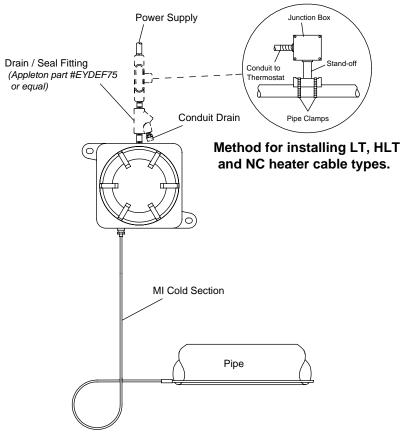
FM - Class I; Div. 1; Groups B, C, D
Class II; Div. 1; Groups E, F, G
Class I; Zone 1; AEx d IIB+H₂

 $\begin{array}{l} \text{CSA - Class I; Div. 1; Groups B, C, D} \\ \text{- Class II; Div. 1; Groups E, F, G} \\ \text{- Class I; Zone 1; Ex d IIB+H}_2 \end{array}$

NELSON[™] HEAT TRACING SYSTEMS HC750 CONTACTOR

SPECIFICATION / APPLICATION INSTALLATION

INSTALLATION



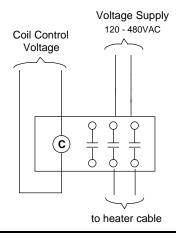
INSTALLATION NOTES:

- Securely mount enclosure and make electrical connections.
- Reinstall enclosure cover to prevent damage from inclement weather.
- Insure all fittings associated with the power wiring are installed per applicable codes.
- When conduit type systems are used, low point drains / conduit drains are highly recommended.

ANNUAL MAINTENANCE:

Spray a coat of lubricant and rust preventative such as CRC Stor & Lube on the electrical wire connections.

WIRING DIAGRAM



Nelson Heat Tracing Systems products are supplied with a limited warranty. Complete Terms and Conditions may be found on Nelson's website at <u>www.nelsonheaters.com</u>.

P.O. BOX 726 TULSA, OK 74101 TEL 918-627-5530 FAX 918-641-7336 www.nelsonheaters.com